Found Object Color Wheel Challenge!

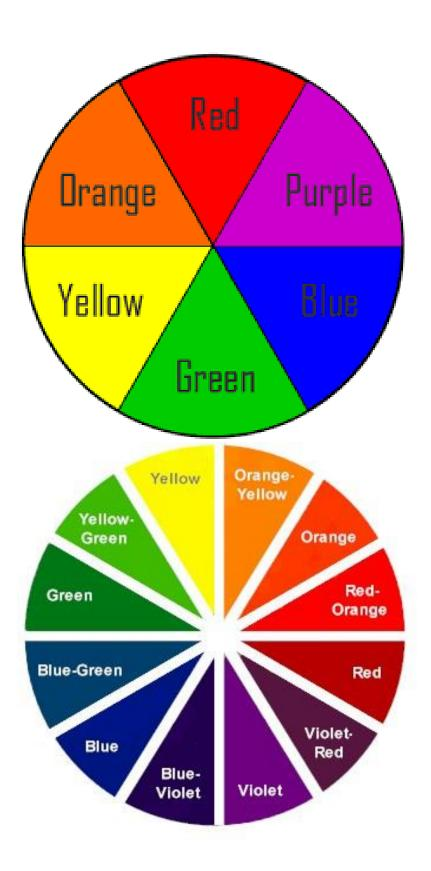
Since we are away from school and may not have access to our art supplies, we will be using Items found around our homes to create a color wheel. There is color everywhere in our lives! You are welcome to use art supplies like crayons and markers if you have them. But, try to think outside of what art normally is created with. Think about what colors are in your everyday life. Plastic cups, boxes, toys, clothes, shoes, food, books, paper, pillows, leaves, anything!

The color wheel helps us remember and organize colors by their relationships to each other. For instance: The PRIMARY COLORS are Red, Yellow and Blue. These three colors when mixed together in different combinations make all the other colors, like The SECONDARY COLORS: Orange, Green and Purple. The color wheel is set up so that the secondary color that is created by mixing two primary colors, goes in the space between those two colors on the color wheel. Look at the color wheels below to find Orange. It should be sitting between the two colors that are mixed to make orange: Red and Yellow. Green should be between the two colors that are mixed to make green: Blue and Yellow. And Purple should be between Red and Blue which are mixed to make purple. There are many other colors, and variations of VALUE (light to dark) and HUE (intensity of the color). You can bring as many colors as you would like into your color wheel, but first make sure you have your Primary and Secondary colors covered!

Directions:

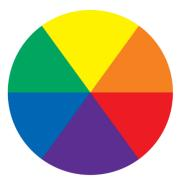
- 1. Find a space that is safe from foot traffic, siblings and pets. This is where you will set up your color wheel.
- 2. Start collecting items! You can collect in two main ways. 1. Collect one color at a time. Find a few red items then find a few blue items, etc. Or, you can go around your home and collect anything that has color and bring them back to your art spot.
- 3. Look at a color wheel and think about how the colors are placed on the wheel. Orange goes between RED and Yellow, because When you mix the two colors together- they make ORANGE. Yellow and blue mix to make GREEN. Red and Blue mix to make PURPLE. Start organizing your colors to make a color wheel. Once you have it how you like it, take a picture and send it to Mr. Joel. (joel.dion@hamiltonfl.com) we will post them in an online gallery for everyone to see and compare!

Watch a cool video about the primary and secondary colors: https://youtu.be/yu44JRTIxSQ

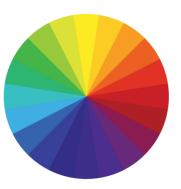








Primary Colors, and Secondary Colors



Primary Colors, Secondary Colors, and Tertiary Colors

